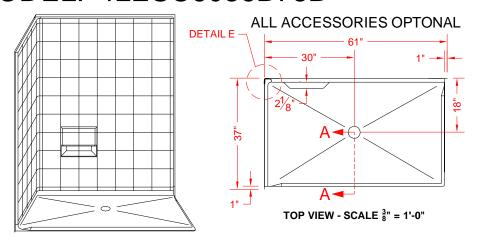
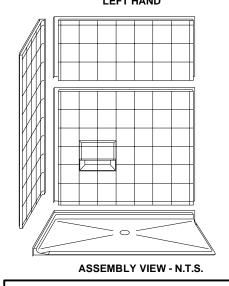
MODEL: 4LESC6036B75B*

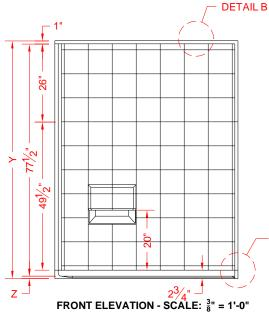






PERSPECTIVE VIEW - N.T.S. MODEL SHOWN HERE AS: LEFT HAND





Features:

- -Molded, 4 piece gelcoat/fiberglass shower module
- -Available in various threshold heights
- -"Eight inch" wall finish, white (standard)
- -Integral full wood backing for strength and unlimited accessory placement
- -On all threshold, heights 1-1/2" or taller, no mud set is required
- -On all threshold, heights 1-1/4" or shorter,no mud set is required, but an epoxy adhesive kit is supplied

*OTHER THRESHOLD HEIGHTS AVAILABLE UPON REQUEST

- DETAIL F	UNIT HEIGHT	THRESHOLD HEIGHT
MODEL#	Υ	Z*
4LESC6036B75B	79-1/4"	3/4" MIN.
4LESC6036B2B	81-1/4"	2" MAX.
•		

* - SEE BACK FOR DETAIL SECTIONS

PRODUCT SPECIFICATIONS:

-Multi piece corner shower module shall be constructed of gelcoat/fiberglass with full integral plywood backing -Rough-In: Stud opening +1/4" -0" Nominal Dimensions.

C.S.I. FORMAT SPECIFICATION TEXT AVAILABLE

PRODUCT INFORMATION:

- -Accessories: Factory installed, unless prone to damage during installation/shipping. Polished chrome/satin stainless standard, others available. -Colors: White as standard, others to match any major fixture manufacturer, also available with sprayable solid surface in many colors
- -Custom curb heights, other than shown, are available (between min. and max.)

IACCESSORIES:

INSTALLED BY OTHERS:

-Grab bar

-Mixing valve, pressure balanced, lever handle, preplumbed tree to supply elbow

- -Curtain and rod
- -Collapsible Rubber Water Retainer
- -Semi-permanent Threshold Adaptor
- -Caulkless drain

CODES:

Designed and manufactured in compliance with the following standards and codes:

- -A.N.S.I. Z124.2 Standards for Plastic Showers
- -I.P.C. International Plumbing Code
- -U.P.C. Uniform Plumbing Code

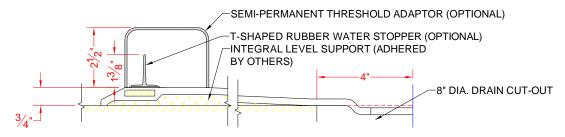
NOTICE OF LIMITATION:



We reserve the right to make revisions without notice in the design of fixtures or in packaging unless this right has specifically been waived at the time the order is accepted.

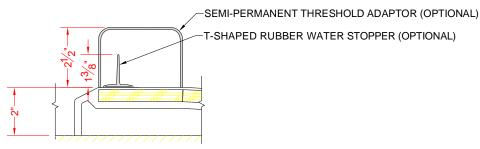
REV 6/08 page 1 of 2

4LESC6036B75B



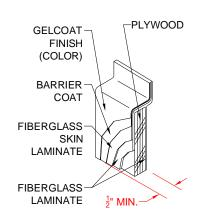
SECTION A-A - SCALE: 3" = 1'-0"

4LESC6036B2B

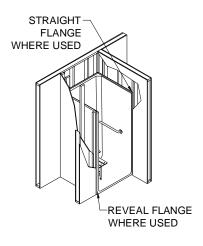


SECTION A-A - SCALE: 3" = 1'-0"

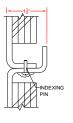
OTHER THRESHOLD HEIGHTS AVAILABLE UPON REQUEST



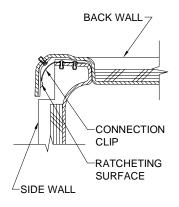
DETAIL B - SCALE: 3" = 1'-0"
WALL SECTION DETAIL



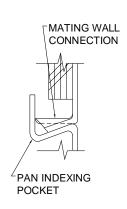
DETAIL C - SCALE: NTS TYPICAL FRAMING



DETAIL D - SCALE: 3" = 1'-0"
PIN JOINT DETAIL



DETAIL E - SCALE: NTS WALL JOINT DETAIL



DETAIL F - SCALE: NTS PAN JOINT DETAIL

