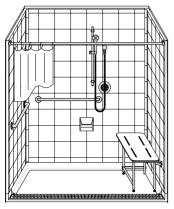
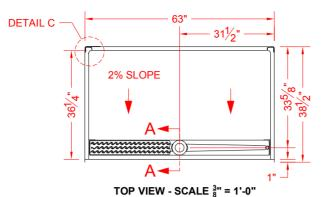
MODEL: 5LES26337A1FTT*

ALL ACCESSORIES OPTIONAL

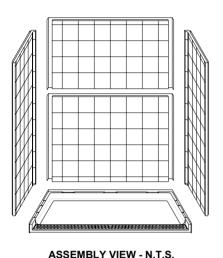


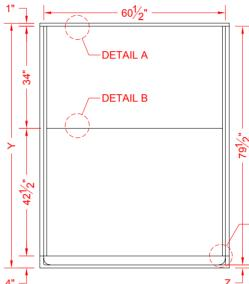






PERSPECTIVE VIEW - N.T.S.
MODEL SHOWN HERE AS:
RIGHT PLUMBING
RIGHT SEAT





Features:

- -ADA compliant multi-piece roll-in shower with trench drain and stainless steel grate
- -Available in various threshold heights -Molded, five piece gelcoat/fiberglass
- shower module
- -"Eight Inch Tile" wall finish, white (standard)
 -Integral full wood backing for strength and
 unlimited accessory placement
- -On all threshold heights 1-1/2" or taller, no mud set is required
- -On all threshold heights 1-1/4" or shorter, no mud set is required and an anchoring adhesive kit is supplied

*OTHER THRESHOLD HEIGHTS AVAILABLE UPON REQUEST

-DETAIL D		OINII	THINESHOLD
		HEIGHT	HEIGHT
	MODEL#	Υ	Z*
	5LES26337A1FTT	81-1/2"	1" MIN.
=	5LES26337A2FTT	82-1/2"	2" MAX.

* - SEE BACK FOR DETAIL SECTIONS

PRODUCT SPECIFICATIONS:

-Multi-piece shower module shall be constructed of gelcoat/fiberglass with full integral plywood backing and have a stainless steel trench drain grate. -Rough-In: Stud opening +1/4" -0" Nominal Dimensions.

FRONT ELEVATION - SCALE: $\frac{3}{8}$ " = 1'-0"

C.S.I. FORMAT SPECIFICATION TEXT AVAILABLE

PRODUCT INFORMATION:

- -Accessories: Factory installed, unless prone to damage during installation/shipping. Polished chrome/satin stainless standard, others available. -Colors: White as standard, others to match any major fixture manufacturer, also available with
- -Custom curb heights, other than shown, are available (between min. and max.)

sprayable solid surface in many colors

ACCESSORIES:

INSTALLED BY OTHERS:

- -Grab bar
- -Seat, folding
- -Mixing valve, pressure balanced, lever handle, preplumbed tree to supply elbow
- -Curtain and rod
- -T-Shaped Rubber WaterStopper Kit
- -Semi-permanent Threshold Adaptor
- -Caulkless drain

CODES:

Designed and manufactured in compliance with the following standards and codes:

- -A.N.S.I. Z124.2 Standards for Plastic Showers
- -I.P.C. International Plumbing Code
- -U.P.C. Uniform Plumbing Code
- -A.D.A. Accessibility Guildelines for Buildings and Facilities
- -A.N.S.I. A117.1 Accessible and Usable Buildings and Facilities

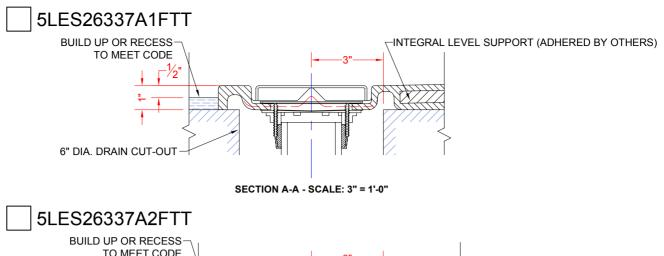
NOTICE OF LIMITATION:

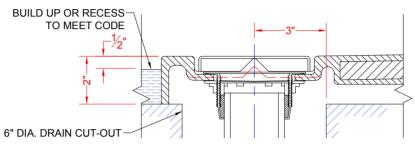
-Adhere to floor as required



We reserve the right to make revisions without notice in the design of fixtures or in packaging unless this right has specifically been waived at the time the order is accepted.

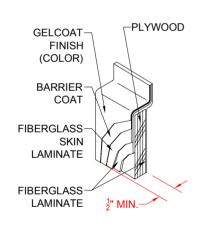
page 1 of 2



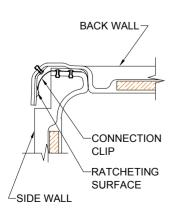


SECTION A-A - SCALE: 3" = 1'-0"

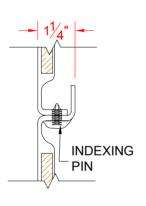
OTHER THRESHOLD HEIGHTS AVAILABLE UPON REQUEST



DETAIL A - SCALE: N.T.S. WALL SECTION DETAIL



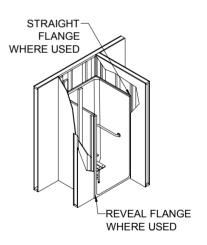
DETAIL C - SCALE: NTS WALL JOINT DETAIL



DETAIL B - SCALE: NTS BACK WALL JOINT DETAIL



DETAIL D - SCALE: NTS PAN JOINT DETAIL



TYPICAL FRAMING

